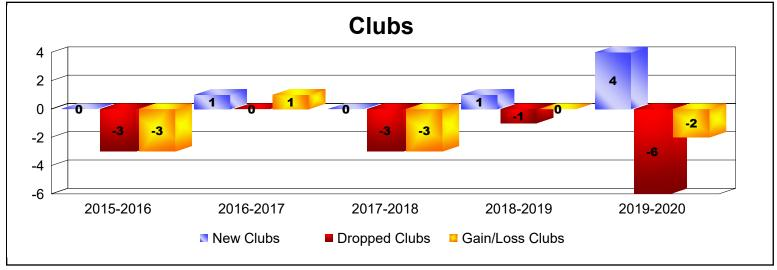
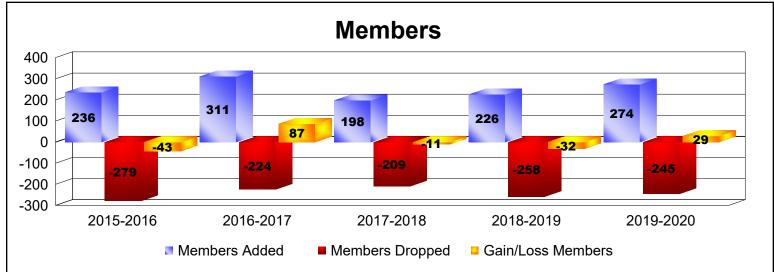
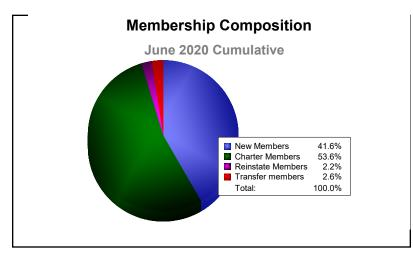
District 21 C

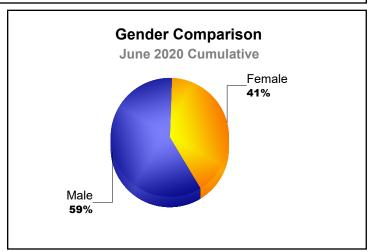
As of June 2020 Cumulative

Year	New Clubs	Dropped Clubs	Gain/ Loss Clubs	New Members	Charter Members	Reinstate Members	Transfer Members	Total Member Added	Total Members Dropped	Gain/ Loss Members
2015-2016	0	-3	-3	179	22	21	14	236	-279	-43
2016-2017	1	0	1	255	29	8	19	311	-224	87
2017-2018	0	-3	-3	164	8	20	6	198	-209	-11
2018-2019	1	-1	0	181	23	20	2	226	-258	-32
2019-2020	4	-6	-2	114	147	6	7	274	-245	29
Average	1	-3	-1	179	46	15	10	249	-243	6









MBR0065 Page 1 of 1 7/7/2020 3:39:11AM